Agritourism in Mississippi



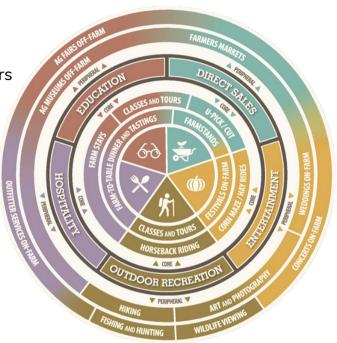
Mississippi has 34,988 Farms

Agritourism activities fit within five main categories:

- **Direct sales:** consumers buy directly from farmers
- Education: learning experiences, such as school tours
- Hospitality: includes farm stays, on-farm dinners
- Outdoor recreation: outdoor farm experiences
- Entertainment: on-farm activities such as festivals

According to the 2017 Agricultural Census, Mississippi has **1,386 Farms offering Direct Sales or Agritourism**

- 1,065 Farms with only Direct Sales
- 292 Farms with only Agritourism
- 29 Farms with both Direct Sales and Agritourism



Each of these three subsets of farms is detailed on its own page in the remainder of this information sheet.

Data source: 2017 Census of Agriculture data. Special data request. Contact: Claudia Schmidt, Penn State, cschmidt@psu.edu. In the questionnaire for farms and ranches, two questions were included that pertain to agritourism (USDA NASS Census of Agriculture 2017):

- (1) "Report the gross dollar amount received before taxes and expenses in 2017 for income from agritourism and recreational services, such as farm tours, hayrides, hunting, fishing, etc."
- (2) "How much was received in 2017 for the food produced and sold directly to consumers: farmers markets, on-farm stores or farm stands, roadside stands or stores, u-pick, CSA (Community Supported Agriculture), online marketplaces, and so on? Include edible agricultural products for human consumption. Exclude nonedible products such as hay, cut flowers, Christmas trees, nursery products, and so on; commodities produced under production contracts; products purchased and resold." Please note that NASS gets information on up to 4 "producers" per farm, so the summed number of producers exceeds the number of farms. The three categories are mutually exclusive as presented here. In the publicly available census data the number of farms receiving income from agritourism totals 321, the category of farms receiving income from direct sales totals 1,094.

 Graphic: Chase, L. C., Stewart, M., Schilling, B., Smith, B., & Walk, M. (2018). Agritourism: Toward a conceptual framework for industry analysis. Journal of Agriculture, Food Systems, and Community Development, 8(1), 13–19.



https://doi.org/10.5304/jafscd.2018.081.016.









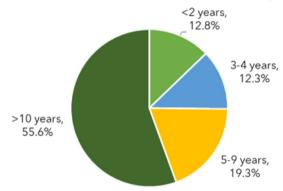
Mississippi 1,065 Farms with only Direct Sales



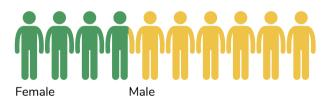
Most operators are full owners



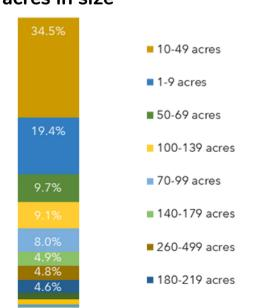
Most farms are more than 10 years old



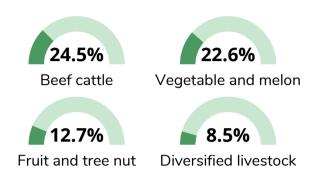
38.2% of operators are female



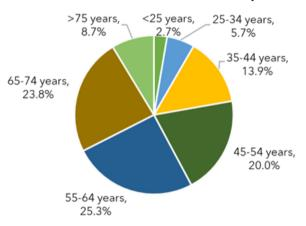
53.9% of farms are less than 50 acres in size



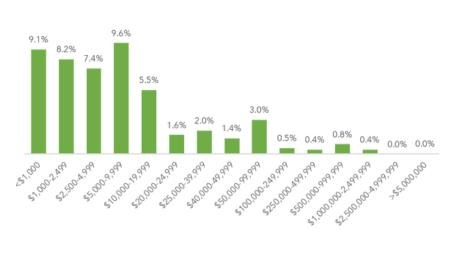
Farms with direct sales sell a variety of products (top four)



The largest proportion of farmers are 55-64 years old



34.3% of farms make less than \$10,000 annually from direct sales



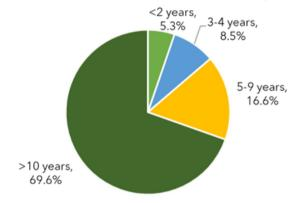
Mississippi 292 Farms with only Agritourism



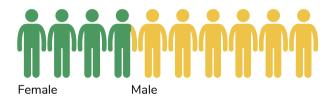
Most operators are full owners



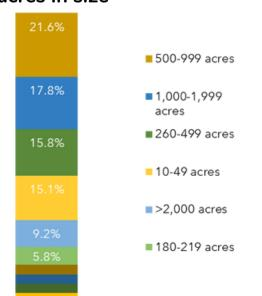
Most farms are more than 10 years old



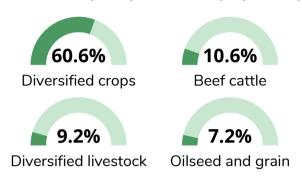
37.7% of operators are female



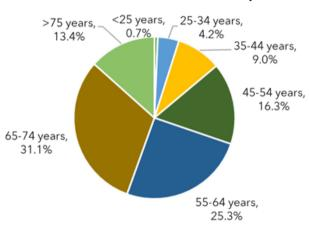
15.1% of farms are less than 50 acres in size



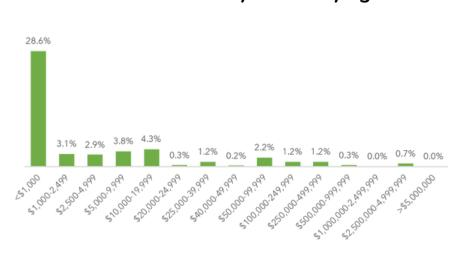
Farms with direct sales sell a variety of products (top four)



The largest proportion of farmers are 55-64 years old



38.4% of farms make less than \$10,000 annually from only agritourism



Mississippi

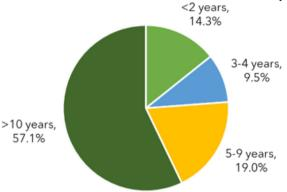
29 Farms with both Direct Sales and Agritourism



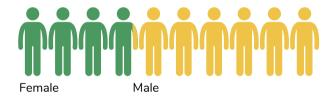
Most operators are full owners



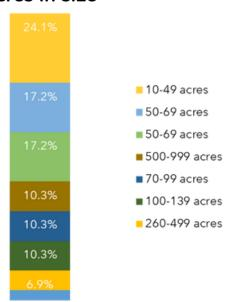
Most farms are more than 10 years old



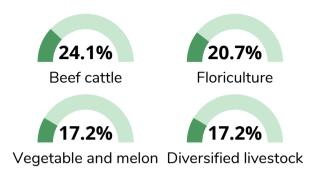
38.1% of operators are female



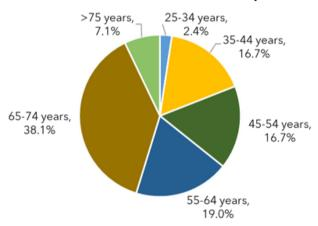
24.1% of farms are less than 50 acres in size



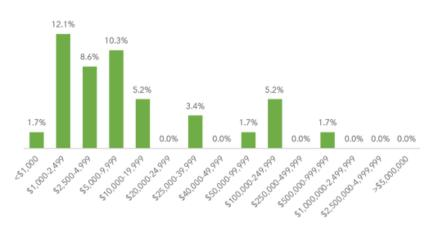
Farms with direct sales sell a variety of products (top four)



The largest proportion of farmers are 55-64 years old



32.8% of farms make less than \$10,000 annually from both agritourism and direct sales



Agritourism in Mississippi



This work was supported in part by the United States Department of Agriculture, National Institute of Food and Agriculture (NIFA) under project # 2020-68006-31683. Partial funding is provided by the Agricultural Marketing Resource Center (AgMRC), located at lowa State University, www.agmrc.org. AgMRC is a national website dedicated to providing information to producers and service providers on value-added agriculture businesses. This material is based upon work supported by the National Science Foundation under Grant No. 2122374. This work is also supported in part by the Pennsylvania State University and NIFA Multistate/Regional Research and Extension Appropriations under Project #NE2249.









